


LightPaper



eos Outdoor-Rated LightPaper is thin and lightweight. Wrap it around curved surfaces, cut it into custom shapes and use it as illuminated inner building material to make textured and translucent objects shine. Perfect for door signage, walls, overhangs, window displays and canopies.



Versatile, flexible, thin LED technology



Quick, easy installation in indoor signage applications



Dimmable, energy-efficient and cool-running



Seamlessly modular with simple Molex® connectors













The versatility of eos LightPaper

allows use in large number of outdoor applications:



MONDRIAN





COMMERCIAL EXTERIOR





COVE LIGHTING



LOGOS AND SIGNAGE





MILLWORK



ACCENT LIGHTING







RETAIL

BRANDING

HEALTHCARE



Common Specifications



Cuttable / Customizable down to every LED with guidelines on PCBs



cULus, cURus, CE, IP64 Indoor Rated and Damp Location Rated





Expandable system via Molex®connectors



Dimmable and Low Heat



Up to 11W and 1100 Lumens/sq ft to illuminate architecturally decorative outdoor objects from within.



Lightweight, Easy-Install





Four Outdoor LightPaper Varieties

to suit your unique applications:

	BASIC	TUNABLE BASIC	RGB	RGBW
Minimum Setback Depth*	Starting at 1/4"	Starting at 1/4"	Starting at 1/4"	Starting at 1/4"
Color Rendering Index (CRI)	80	80+	80+	80+
Lumen Output per Sq Ft	150 - 1100	300, 700	300, 700	300, 700
Wattage per sq ft	1.5 - 11 W	4W, 7W	8W, 16W	7W, 14W
White and Color LED Options**	• 2700K	• 2700K-6000K	• RGB	• RGB + 2700K
	• 3000K			• RGB + 3000K
*Suited for shallow setback starting at 1/4", depending on the transparency of the illuminated material; most can be evenly illuminated w/ 1 - 2"setback. We fully recommend creating a mock up	• 3500K			• RGB + 4000K
	• 4000K			• RGB + 6000K
	• 6000K			
prior to specifying the job. Contact your				
EOS agent for assistance.				+
**The waterproof coating on the LED sheets can create a 10%-15% increase to perceived color temp, such that the visual range is about 2900 - 7800K				+
				+
				+

Standard Sheet Size

eos LightPaper is customizable to whatever shape you need and seamlessly expandable via Molex® connectors. Custom shapes can be cut at the eos factory or in the field by installers. Standard full sheet sizes are as follows:

BASIC

24in x 12in, in 36 cuttable sections of 2" x 4" with 8 LEDs on each

TUNABLE BASIC


24in x 12in, in 36 cuttable sections of 2" x 4" with 16 LEDs on each

RGE

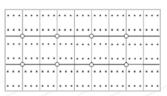
19in x 9.5in, in 27 cuttable sections of 2" x 3" with 6 LEDs on each

RGBW


24in x 12in, in 48 cuttable sections of 2" x 3" with 6 LEDs on each



BASIC/TUNABLE BASIC



RGB




RGBW





Wall And Ceiling Applications:

eos Tiling Service allows you to order LightPaper in precise, custom shapes direct from the factory. Exact installation instructions are included with the pre-cut pieces. This option ensures speedy field installation and no wasted materials.









Scan with your SmartPhone today to visit the LightPaper INTRODUCTION page online for more details



www.eoslight.com